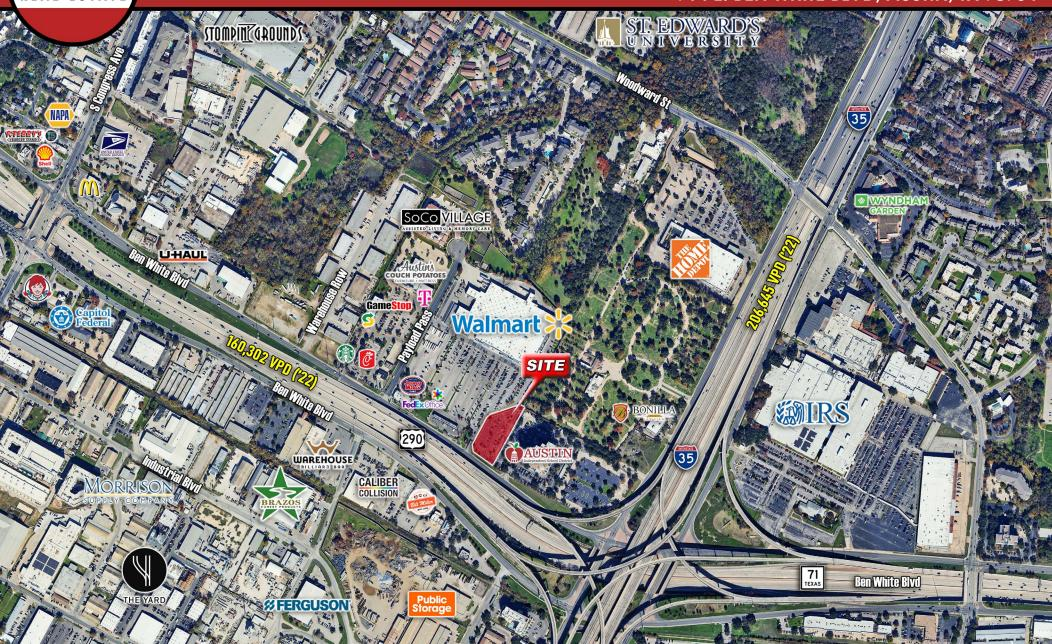


LAND FOR SALE

714 E. BEN WHITE BLVD, AUSTIN, TX 78704



Knight Real Estate Company PO Box 160607, Austin, TX 78716

INTRODUCTION

Knight Real Estate Company is pleased to offer this ±1.5 acre parcel at the northwest quadrant of I-35 & Ben White Blvd in Austin, Texas. The property features excellent access to US-290/SH-71/Ben White Blvd and to I-35.

PROPERTY FACTS

Available: ±1.552 Acres (67,605 SF)

Property ID: 587734

Parking: 193 Spaces

• Zoning: Commercial

Less than 7 miles / approximately 10 minutes from Austin Bergstrom Airport

Close proximity to Downtown Austin


Call for Pricing

DEMOGRAPHICS

	2023	Daytime	Average
Radius	Population	Population	HH Income
1-mile	12,474	19,383	\$89,622
3-mile	157,489	161,817	\$103,875
5-mile	341,722	487,059	\$113,981

TRAFFIC COUNTS

US-290/Hwy 71: 160,302 VPD (TXDOT 2022) Interstate 35: 206,645 VPD (TXDOT 2022)





LAND FOR SALE

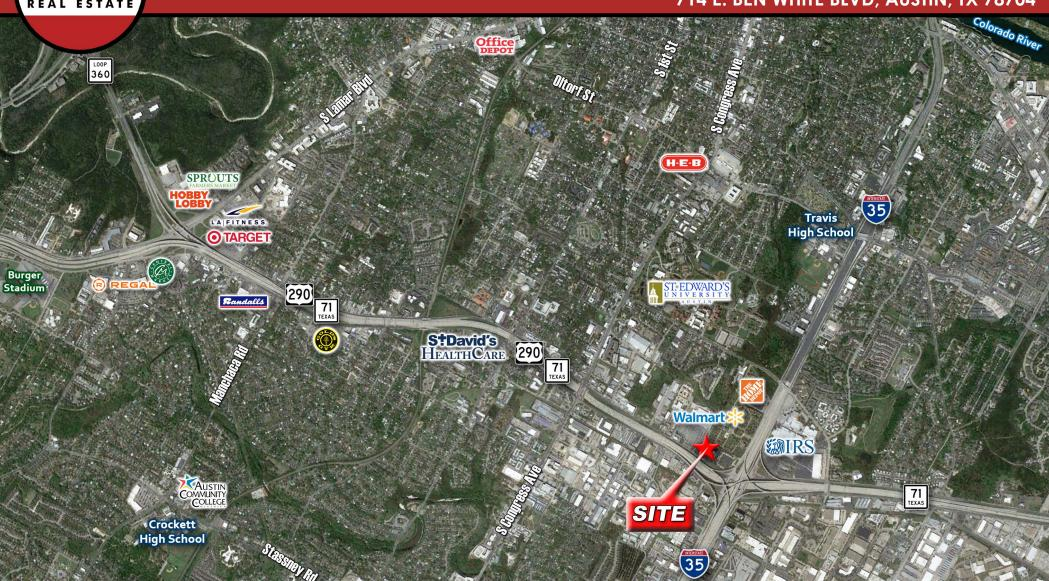
714 E. BEN WHITE BLVD, AUSTIN, TX 78704



Knight Real Estate Company PO Box 160607, Austin, TX 78716



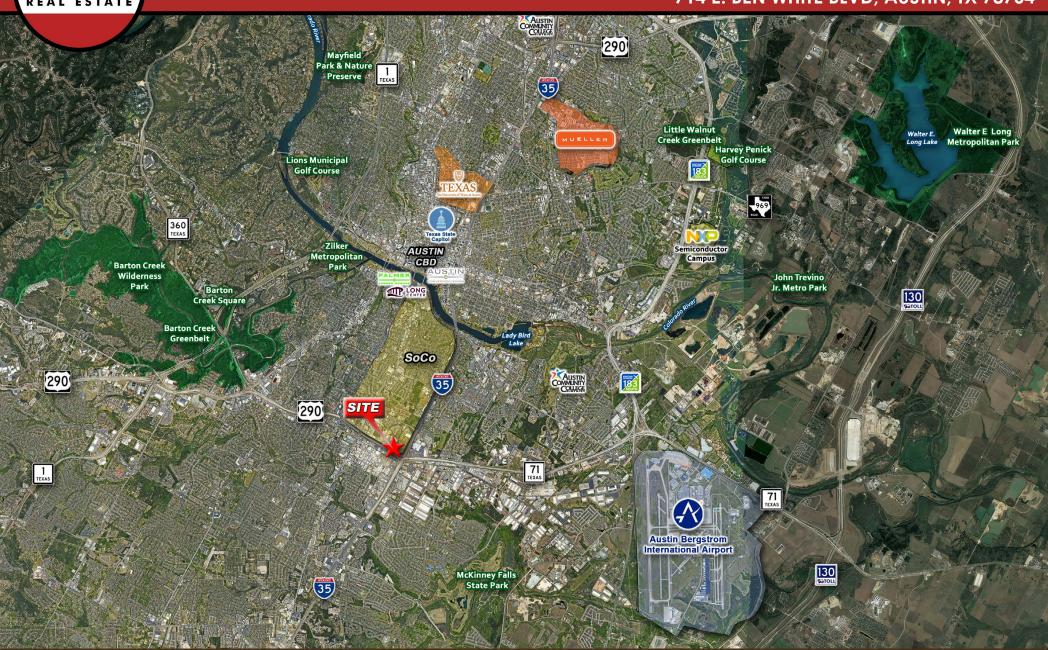
LAND FOR SALE 714 E. BEN WHITE BLVD, AUSTIN, TX 78704



Knight Real Estate Company PO Box 160607, Austin, TX 78716



LAND FOR SALE 714 E. BEN WHITE BLVD, AUSTIN, TX 78704



Knight Real Estate Company PO Box 160607, Austin, TX 78716



FOR SALE - WAREHOUSE ROW PARCELS AUSTIN TEXAS WAREHOUSE ROW AT BEN WHITE BLVD, AUSTIN, TX 78704

AUSTIN MSA - DEMOGRAPHICS







2,499,236

Population



Average Household Size 35.2

Median Age

\$89,695

Median Household Income

FDLICATION



No High School Diploma



19% High School Graduate



Some College

ome College

Bachelor's/Grad/Pr of Degree

BUSINESS



88,598

Total Businesses



1,042,635

Total Employees

EMPLOYMENT

*** * * * * * *** 71.0%

White Collar



Blue Collar



15.4%

13.6%

3.5%

Unemployment Rate

Services



\$89,695

Median Household Income



INCOME

\$48,981

Per Capita Income

\$164,829

Median Net Worth

2023 Households by income (Esri)

The largest group: \$100,000 - \$149,999 (19.4%) The smallest group: \$15,000 - \$24,999 (5.0%)

Indicator ▲	Value	Diff	
<\$15,000	6.6%	-2.7%	
\$15,000 - \$24,999	5.0%	-2.3%	
\$25,000 - \$34,999	5.7%	-2.1%	
\$35,000 - \$49,999	9.4%	-1.9%	
\$50,000 - \$74,999	14.5%	-2.6%	
\$75,000 - \$99,999	13.3%	+0.7%	
\$100,000 - \$149,999	19.4%	+2.7%	
\$150,000 - \$199,999	11.5%	+3.3%	
\$200,000+	14.5%	+4.8%	

Bars show deviation from

48 (Texas)